

# Management strategy evaluation made operational with Stock Synthesis

Nathan Vaughan, Kathryn Doering, John Walter, Rick Methot, Skyler Sagarese, Matthew Smith, Nancie Cummings, and Nick Farmer

> CAPAM November 6th, 2019

#### Goals of this presentation (and this week)

- Objectives of the SSMSE project
- Describe our planned features
- Obtain feedback on desired features
- Solicit interested volunteers to act as a review panel and/or beta testing user group

Regardless of the nature of next-generation assessments, capacity to function as operating models is quite important in our opinion. More complicated EMs might not be necessary in many assessment situations, however incorporating necessary degrees of complexity is critical for OMs.



#### What is the SSMSE project?

- The Stock Synthesis management strategy evaluation (SSMSE) project is a joint collaboration between SEFSC/SERO and NWFSC
- Our goal is to enable management strategy evaluation (MSE) to be performed more directly within the Stock Synthesis Framework (SS) utilizing as much of the SS 'engine' as possible
- Expected development time of 2 years



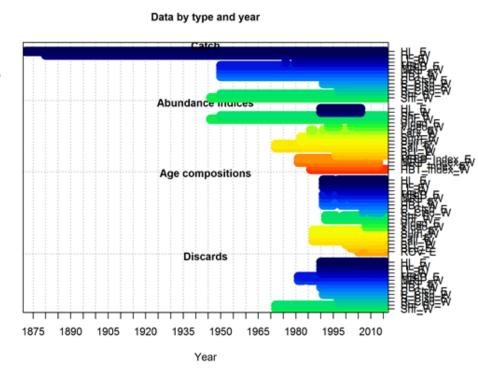
#### **Existing approaches**

- FLR, DLMtool, MSEtool utilize information from existing SS stock assessments and use it to configure a simplified, non-SS operating model
- ss3sim simulation study R package using SS operating models, but lacks feedback to make it truly an MSE
- MSEs for specific stocks have used SS operating models (e.g., North Pacific Albacore), but not generic



#### **Origins of the SSMSE project?**

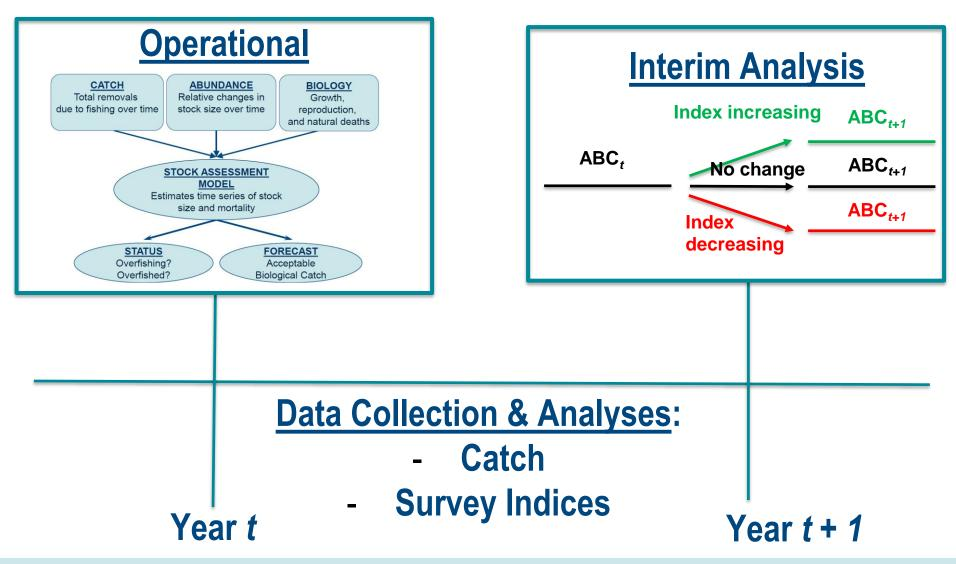
- Southeast U.S. stock
  assessments tend to include
  additional complexities not
  required in other regions:
- Discards and bycatch
- Fleet allocations
- Large recreational component for some stocks



SEDAR52, Gulf of Mexico Red Snapper



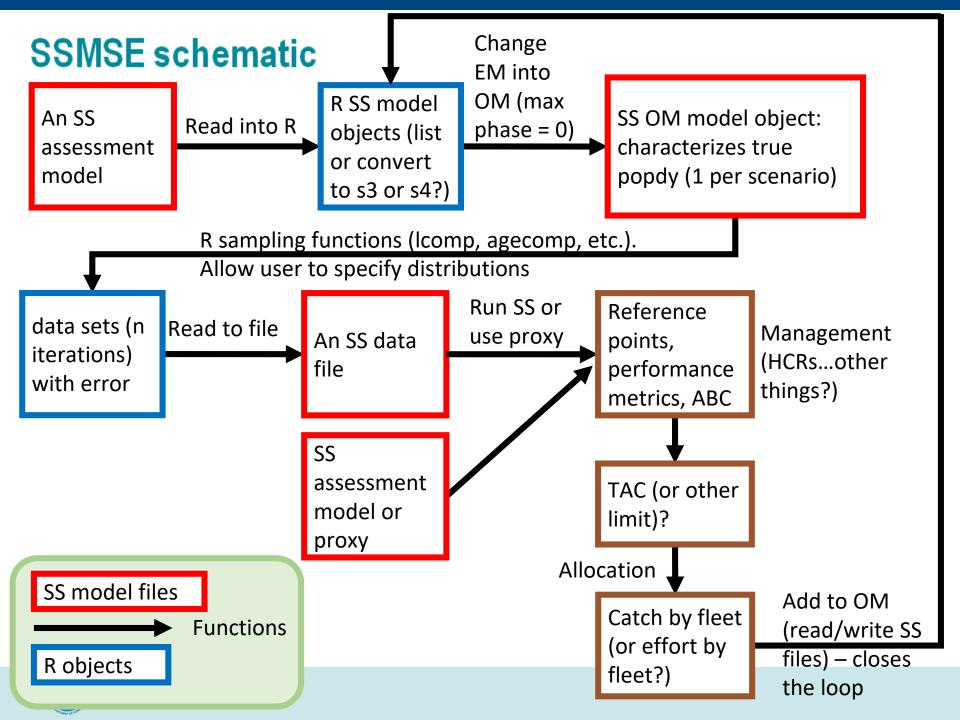
#### **Potential Application: Interim Analysis**





#### SSMSE proposed approach

- Build on existing approaches to make an MSE tool that can use ANY SS model as a basis for creating OMs in SS and run a closed-loop MSE
- Use fitted and peer-reviewed SS stock assessment models for creating operating models with SS
- Expand on data generation capabilities within SS to develop more realistic-looking datasets



#### Advantages of leveraging SS as OM

- Numerous peer-reviewed models already exist
- A large existing user base
- One of the most complex general models available
- Extensive testing and cross validation of underlying model structure and results
- Continuous support and updates
- Integrates the stock assessment and MSE processes



#### **SSMSE** planned features

- Simulate sample data with biases and uncertainty
  - Catches/Discards
  - Indices
    - Important for multi-index assessments and interim assessments
  - Age/Size Composition
- Need to generate distributions that reflect historic trends



#### **SSMSE** planned features

- Proposed time-varying deviations in
  - Recruitment
    - Need randomized deviations that reflect the historic trends (autocorrelation, variability)
  - Natural mortality
  - Fleet selectivity
  - Fleet allocations
- Proposed estimation models
  - SS as EM (degrees of sin?), simple catch proxies



## Balancing internal SS modifications with creation of external R functions

- Utilizing internal SS functions
  - Ensures compatibility with future SS updates
  - Facilitates use by SS users for purposes beyond MSE
- Implementing external R functions
  - Simplifies collaboration in feature development
  - Does not risk adding code to SS that could slow down SS for all users
  - Individual R functions are available for purposes beyond MSE
  - But...requires updating with changes to SS



#### **Acknowledgements**

- Development/Technical advise
  - Ian Taylor
  - Kelli Johnson
  - Chantel Wetzel
  - Desiree Tommasi
  - Huihua Lee
  - Kristin Marshall



## **Questions/Discussion**

### **WE WANT YOU!**

We are hoping to solicit all interested participants to form a project steering/review committee and users to act as initial beta testers.

